




Digital Infrastructure in the Netherlands Driver for the Online Ecosystem

November, 2014



Content

1. Executive summary

2. Sector overview

- Products and services
- Supplier ecosystem
- Size and growth
- International ranking
- Attractiveness and strengths

3. Significance for the economy

- Core contribution
- Downstream effects
- Upstream effects
- Contribution to the broader digital society
- 4. Key messages

Executive summary and key message: the Digital Infrastructure, our third mainport, is a driver of the rapidly expanding Online Services sector

In Europe, the Dutch are among the frontrunners in the area of Digital Infrastructure (Internet connectivity, colocation housing and hosting). In many ways this infrastructure fulfills a gateway function, similar to that of Schiphol Airport and the Rotterdam Harbor. While we all have an idea on how the latter impact our economy, much less is known about the impact of Digital Infrastructure on the Dutch economy. In this report we argue that the Digital Infrastructure, despite its modest size, is a driver of the much larger and rapidly expanding Internet economy, impacting the fortunes of future economic growth in the Netherlands.

Growth and developments in the sector

In 2013 we already concluded that the Dutch have a world class Digital Infrastructure. This year we see that the importance of this sector - inhabited by Internet exchange points, and many housing and hosting parties - is on the rise. Amsterdam based AMS-IX remains the largest Internet exchange point in the world and the colocation housing market, centered around Amsterdam, produces strong growth rates. The Dutch also rank among Europe's elite in hosting.

Significance for the Dutch economy

The high ranking of the Netherlands Digital Infrastructure is an interesting observation, but how do we benefit from it? Our research shows that the direct economic impact of the sector itself in terms of employment, and the indirect effects of the sector on e.g. suppliers, construction companies and workforce spending, is limited related to our total GDP.

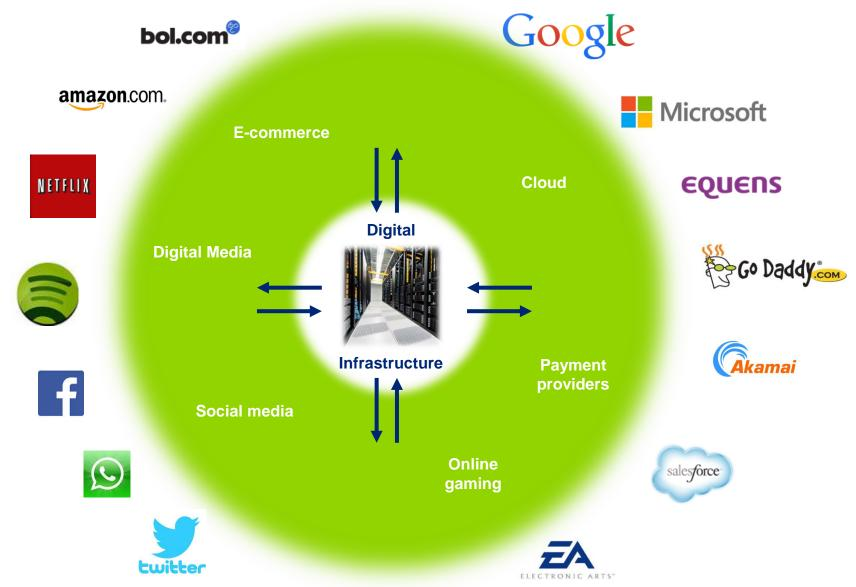
The real value of the Digital Infrastructure sector, however, lies in its significant impact on the much larger Internet economy and broader digital society. The picture emerges that Digital Infrastructure cannot be separated from a successful digital society, placing the Dutch in a favorable position to profit from digital growth.







The Dutch Digital Infrastructure is part of a global backbone for delivering digital services to enterprises and consumers on a variety of devices



3 Digital Infrastructure in the Netherlands – Driver for the Online Ecosystem

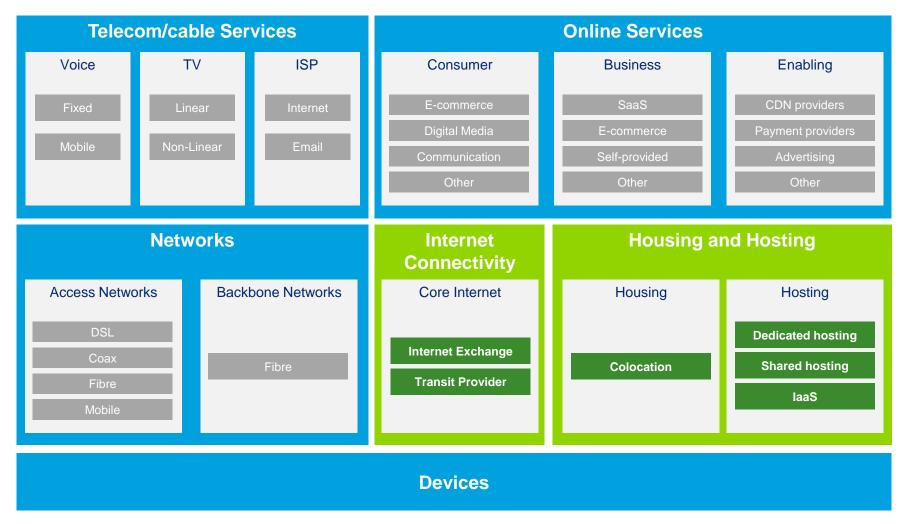
© 2014 Deloitte The Netherlands



2. Digital Infrastructure sector overview

- Products and services
- Supplier ecosystem
- Size and growth
- International ranking
- Attractiveness and strengths

Digital Infrastructure products, services and supplier ecosystem Together with Networks, the Digital Infrastructure consists of Internet connectivity and housing & hosting and is part of the larger online ecosystem



Sources: Dutch Ministry of Economic Affairs Report; A.T. Kearney Report; Deloitte analysis

Services encompass core Internet on one hand and colocation, hosting and laaS on the other hand



1: The NIST Definition of Cloud computing

- Internet Exchange: Parties that facilitate networks to interconnect with each other to exchange Internet traffic mutually (peering). This is typically done without charging for the traffic
- Transit Provider: Parties that provide network traffic in the 'core' Internet and connect smaller Internet service providers (ISPs) to the larger Internet

- **Colocation:** Delivering facilities (floor space, power, cooling, network connectivity) to enterprises and service providers for housing servers, storage and other computer equipment as an alternative for an in-company data centre
- **Dedicated hosting:** Delivering computing power and storage via equipment dedicated to a specific client but managed by the hosting provider
- **Shared hosting:** Delivering computing power and storage by sharing the resources of physical equipment among multiple customers
- IaaS: Infrastructure-as-a-Service, delivering computing resources (e.g. servers, storage) according to a model that meets the essential characteristics of Cloud computing: on-demand self-service by the customer, measured service (pay-per-use), rapid elasticity (any quantity at any time), resource pooling (multi-tenant model) and broad network access (infrastructure is available over the network via standardised mechanisms)¹

The colocation market is a mix of global and local colocation providers

	Local Player			
WholesaleRetailColocationColocation		Carrier Biased Colocation	Colocation	
 Long term lease of large scale data centre space at commodity rates Typically limited to floor space, power and cooling, the client is responsible for everything else Clients are large scale users such as banks, government departments, multinationals and IT service providers Wholesale capacity can be repackaged as retail colocation 	 Contracts for provisioning of floor space and all facilities (power, cooling, network connectivity) Network neutral offer access to multiple network carriers Varies from multiple racks (caged) to slots in racks Beneficial for companies that do not want to make the capital investment in in-house data centres 	 Colocation services provided by network service providers as an extension to their networking service Limited connectivity options as providers will push their on connectivity solutions 	 Colocation services limited to one country or geographical area Often operates multiple data centres spread over the country to offer local presence (close to the customers) Suited for companies who do not need global presence in data centres at the major hot spots in the world (East coast, West coast, Europe, Asia) 	
DIGITAL REALTY Data Center Solutions	EQUINIX EQUINIX COSUICCO TelecityGroup	Level (3) BT (2) Colt (2) kpn	previder EDATACENTERGROUP switch Interconnect	

The hosting and infrastructure cloud market is fragmented with many small players and larger international players

Infrastructure cloud giants	Enterprise hosters	Mass market hosters	Small local players
 Large international players Offering infrastructure as a service, with storage and servers on-demand Standardized offer 	 Aiming at larger enterprises Large contracts and specific needs Often in combination with transformation and integration services 	 Standardized portfolio of hosting services Aiming at small and medium businesses Large scale with international activities 	 Small companies Originating from web hosting and Internet access Evolved into shared and dedicated hosting and cloud Ability to provide local and personalized service









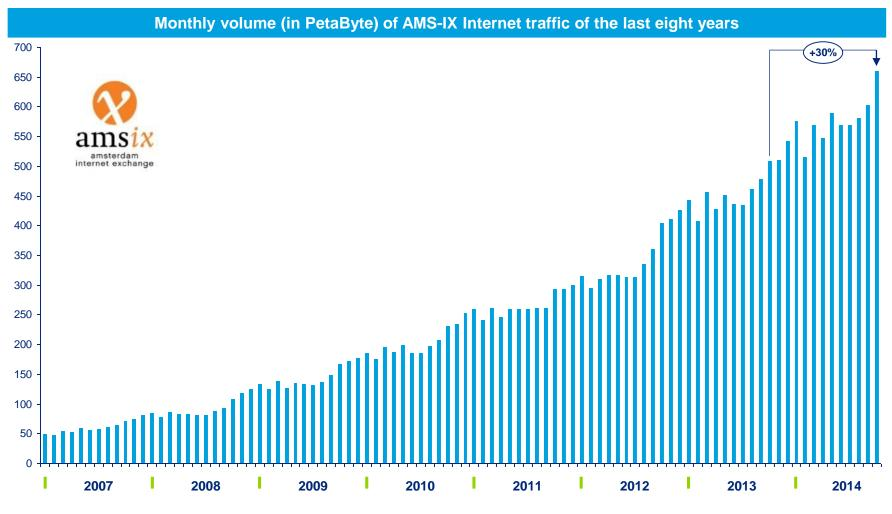


SOFTLAYER



Size, growth and international ranking of the NL Digital Infrastructure sector

AMS-IX Internet traffic has increased 13-fold in the past eight year, with 30% growth over the past 12 months

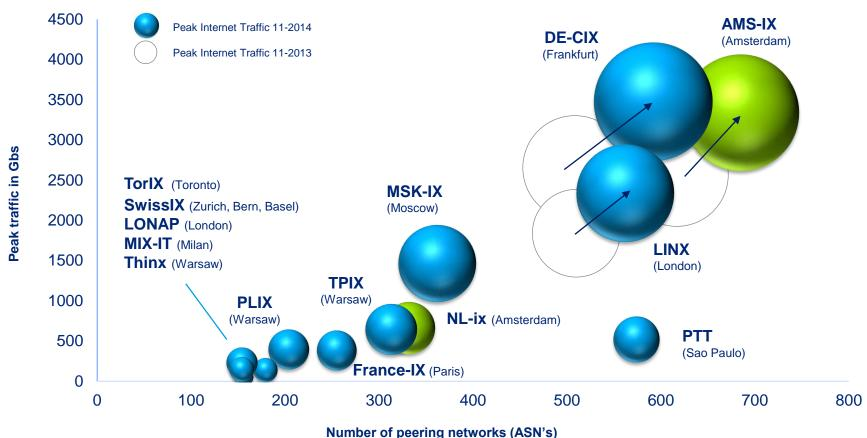


Source: AMS-IX website

The Amsterdam Internet Exchange (AMS-IX) is the largest in terms of connected Autonomous System Numbers (ASN)

Core Internet Internet Access Colocation Hosting

The significance of an Internet Exchange is measured by (a) the number of peering networks (Autonomous System Numbers) and (b) the Peak Internet traffic in Gigabit per second. The graph shows these two metrics for the largest IXP's in the world.



Note: The IXP's from Equinix (Zurich), Terremark (Miami) are not listed since traffic is not known Sources: EURO-IX website; IXP websites

AMS-IX is a mainport for Internet traffic more than Rotterdam and Schiphol are for containers and passengers respectively

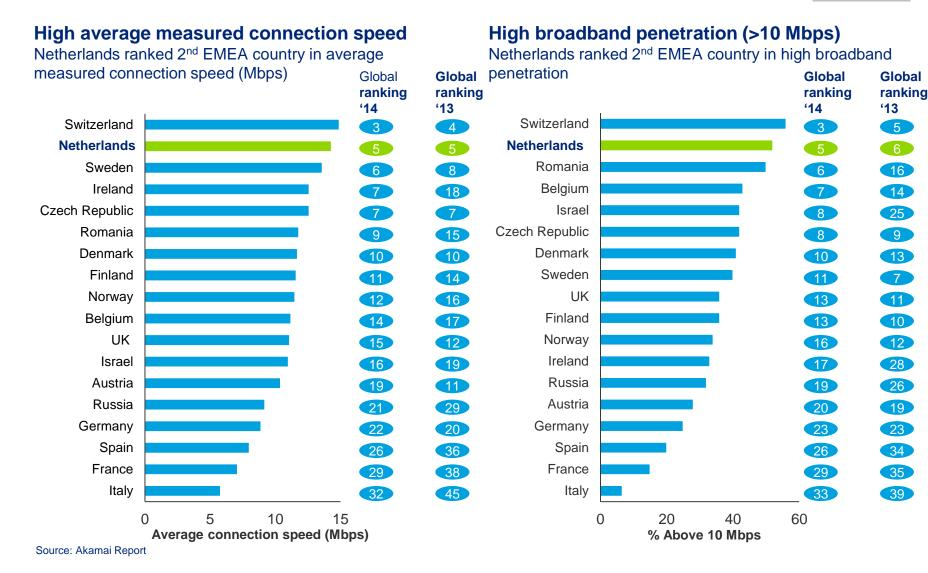
Core Internet
Internet Access
Colocation
Heating

Rank	Top Internet exchanges (by number of peering networks, '14)	Rank '13	Top container ports (by volume, '13)	Rank '12	Top airports (by passengers, '14)	Rank '13
1	AMS-IX, Amsterdam, NL	1	Shanghai, CN	1	Atlanta GA, US (ATT)	1
2	DE-CIX, Frankfurt, DE	2	Singapore, SG	2	Beijing, CN (PEK)	2
3	PTT, Sao Paulo, BR	4	Shenzhen, CN	4	London, GB (LHR)	3
4	LINX, London, UK	3	Hong Kong, CN	3	Los Angeles CA, US (LAX)	6
5	MSK-IX, Moscow, RU	5	Busan, KR	5	Tokyo, JP (HND)	4
6	NL-IX, Amsterdam, NL	6	Ningbo, CN	6	Chicago IL, US (ORD)	5
7	TPIX, Warsaw, PL	-	Qingdao, CN	8	Dubai, AE (DXB)	7
8	Terremark, Miami, US	7	Guangzhou, CN	7	Dallas/Fort Worth TX, US (DFW)	9
9	France-IX, Paris, FR	13	Dubai, AE	9	Paris, FR (CDG)	8
10	PLIX, Warsaw, PL	8	Tianjin, CN	11	Hong Kong, HK (HKG)	11
11	Equinix, Zurich, CH	9	Rotterdam, NL	10	Frankfurt, DE (FRA)	12
12	TorIX, Toronto, CA	-	Dalian, CN	20	Jakarta, ID (CGK)	10
13	SwissIX, Zurich, CH	11	Port Kelang, MY	13	Istanbul, TR (IST)	18
14	LONAP, London, UK	14	Kaohsiung, TW	12	Guangzhou, CN (CAN)	16
15	MIX-IT, Milan, IT	15	Hamburg, DE	14	Singapore, SG (SIN)	13
16	Thinx, Warsaw, PL	10	Antwerp, BE	15	Amsterdam, NL (AMS)	14

Sources: Euro-IX website; World Shipping Council website; Airports Council International website

NL scores high on average measured connection speed and broadband penetration

Core Internet Internet Access Colocation Hosting



14 Digital Infrastructure in the Netherlands – Driver for the Online Ecosystem

The Amsterdam region is part of a leading group of tier-1 data centres and shows strong increase in supply



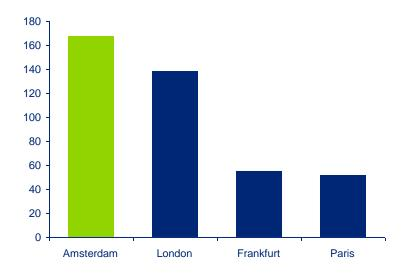
Region	Supply m ²	Availability m²	Increase last year	Supply m² per € bn GDP
London	298	52	7.2%	138.9
Frankfurt	159	22	3.9%	56.2
Paris	111	14	4.7%	52.9
Amsterdam	101	16	6.3%	168.3

European Tier-1 data centres overview



Sources: CBRE Report; TeleGeography Report

- London, Frankfurt, Paris and Amsterdam form the leading group of colocation data centres hot spots in Europe. There is a large distance between this leading group of four and the runner up on position 5 (Madrid)
- Measured in colocation supply m² per € bn GDP, Amsterdam exceeds all other cities
- Amsterdam has shown a strong increase in the past year, smaller than London but larger than Frankfurt and Paris



Colocation supply m² per € bn GDP

16 Digital Infrastructure in the Netherlands – Driver for the Online Ecosystem

This position is the result of the combination of several criteria for data centre location decisions

Internet Connectivity

- 1. Extremely well connected to the core Internet (terrestrial & submarine cables)
 - a) Lowest latency to other major Internet hubs
 - b) Large available bandwidth
- 2. Presence of all major carriers and AMS-IX

Energy

- 3. Availability of required electricity capacity (production & distribution)
- 4. Reliable power supply
- 5. Favourable electricity prices (compared to EU average)

Geographical location

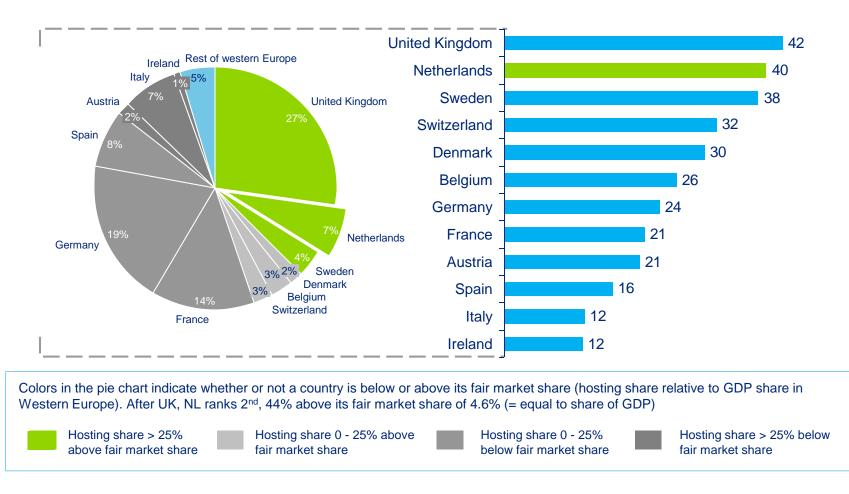
- Good accessibility (Schiphol), central location in Europe
- 7. Small country with a neutral position

Political and economical climate

- 8. Economic and political stability
- 9. Highly-educated and multilingual workforce
- 10. Focus on international trade
- 11. Favourable laws and regulations
- 12. Favourable tax climate

- The market for data centres is characterised by a combination of large global players (e.g. Telecity, Equinix) and many smaller local providers
- The presence of most major global data centre providers in the Netherlands is prove of the country's attractiveness
- This attractiveness of the Netherlands (and the Amsterdam region in particular) is a combination of several causes of which the most significant are listed on the left

NL holds a strong position in hosting, ranking 2nd in relative market share and spending per capita



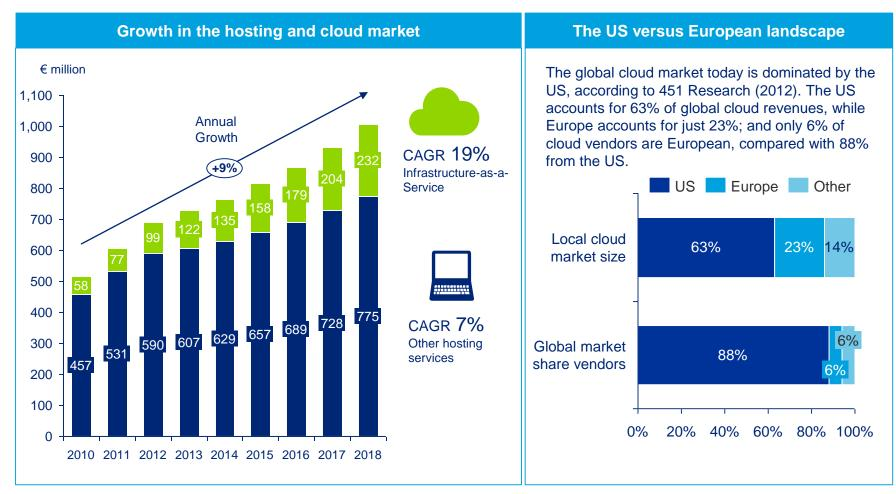
Share of Western Europe's €10 bn hosting market ('13)

Hosting revenue per capita (€) ('13)

Note: GDP, hosting revenues per capita and market shares are adjusted for purchasing power Sources: Gartner IT Services Report; Eurostat Database; Akamai Report; Deloitte analysis Hosting

The global cloud and hosting market has an average growth rate of 9% a year, with laaS 19% growth rate being a main driver

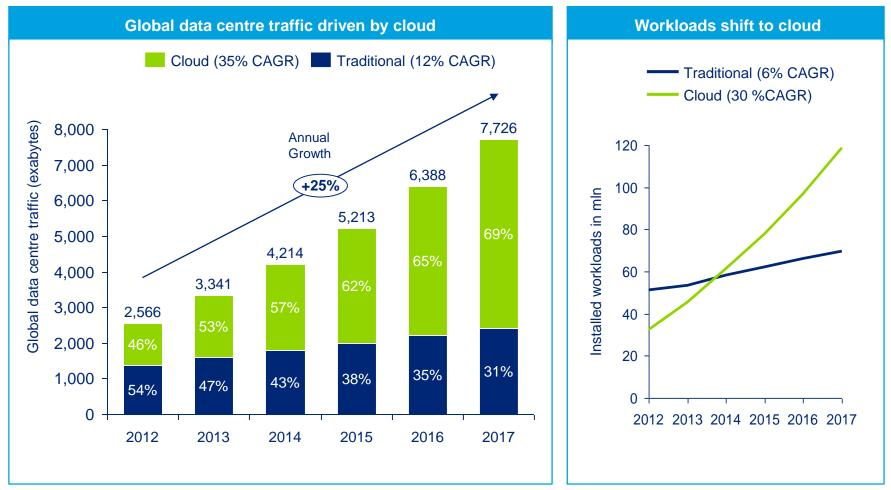




Sources: Gartner Public Cloud Report; InterXion Report; 451 Research report; Deloitte analysis

Greater virtualization drives data centre use away from traditional activities towards cloud services





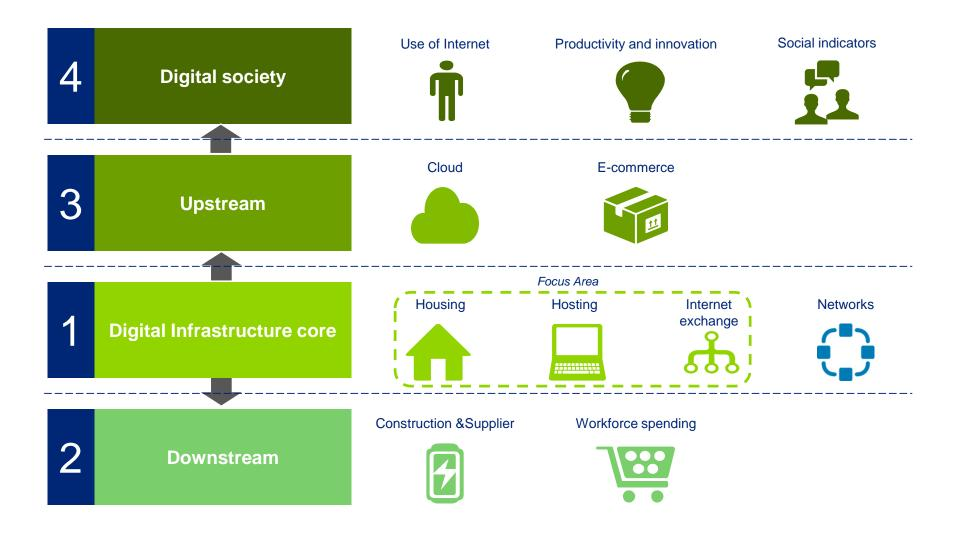
Note: data on cloud services includes IaaS, as well as SaaS and PaaS Source: Cisco Report



Significance of the Digital Infrastructure sector for the Dutch economy

- Core contribution
- Downstream contribution
- Upstream contribution
- Contribution to the digital society

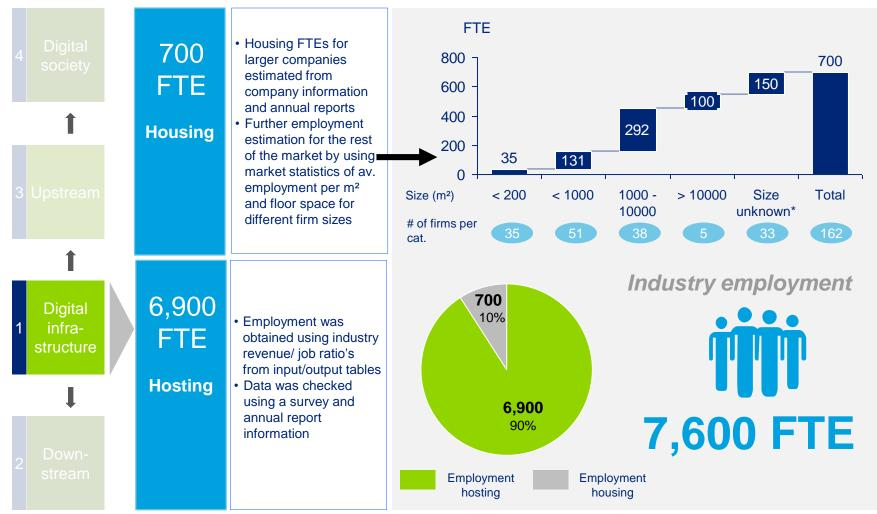
The contribution of the Digital Infrastructure sector is a combination of four effects: Core, Downstream, Upstream and Digital society



1. Core effect: employment in the Digital Infrastructure sector

Direct employment in the Digital Infrastructure sector adds up to 7,600 FTE, of which 90% in the hosting sector and 10% in capital intensive housing





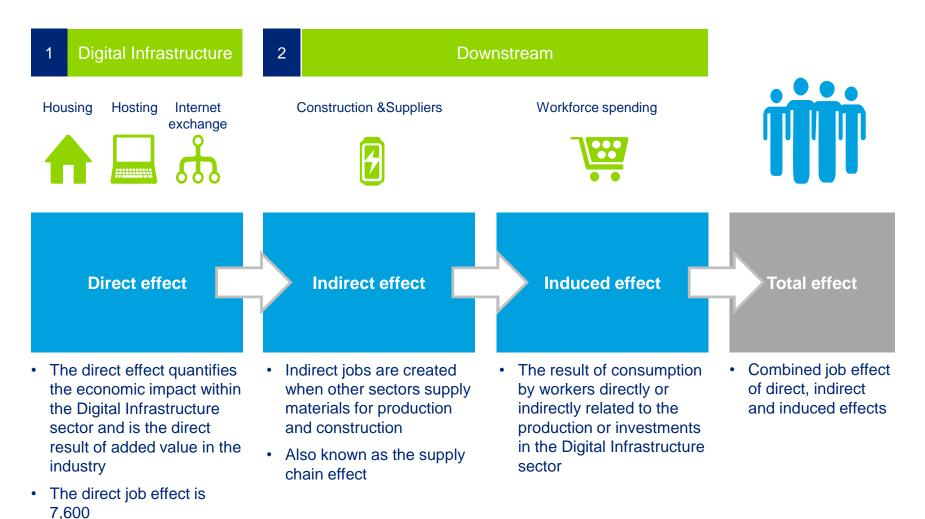
Note: numbers are based on 2013

Sources: Annual reports; Datacentrum Gids website; Gartner IT Services Report; CBS database; Deloitte analysis

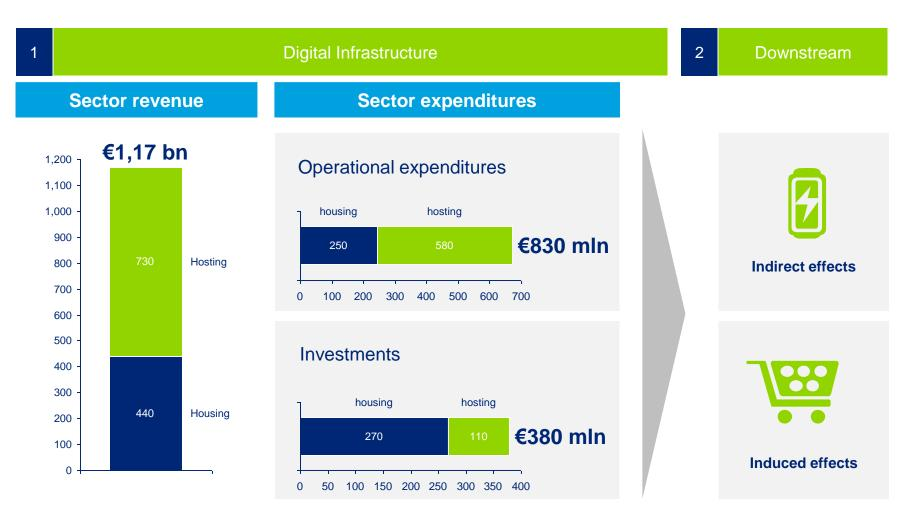
2. Downstream effect

To quantify the economic impact of the housing and hosting industries on the Dutch economy we make use of an input/output analysis





Operational expenditures and investments in the housing and hosting sectors drive indirect and induced effects to create additional jobs



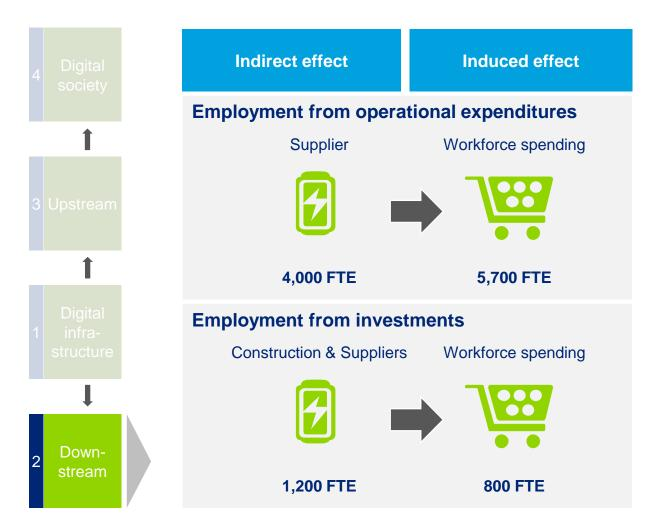
Note: operational expenditures include inputs for production and wages

Sources: Annual reports; Datacentrum Gids website; Gartner IT Services Report; CBS Database; BCG Digital Infrastructure Report; Megabuyte Report; Deloitte analysis

Down stream

The indirect and induced effect of the Digital Infrastructure sector add up to an employment of 11,700 FTE





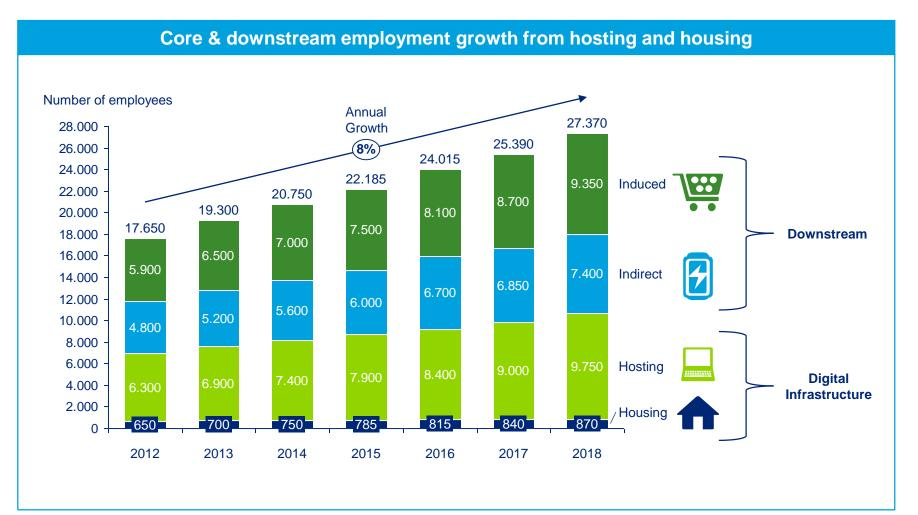
Employment

İİİİ 11,700 FTE

Sources: CBS Database; Deloitte analysis

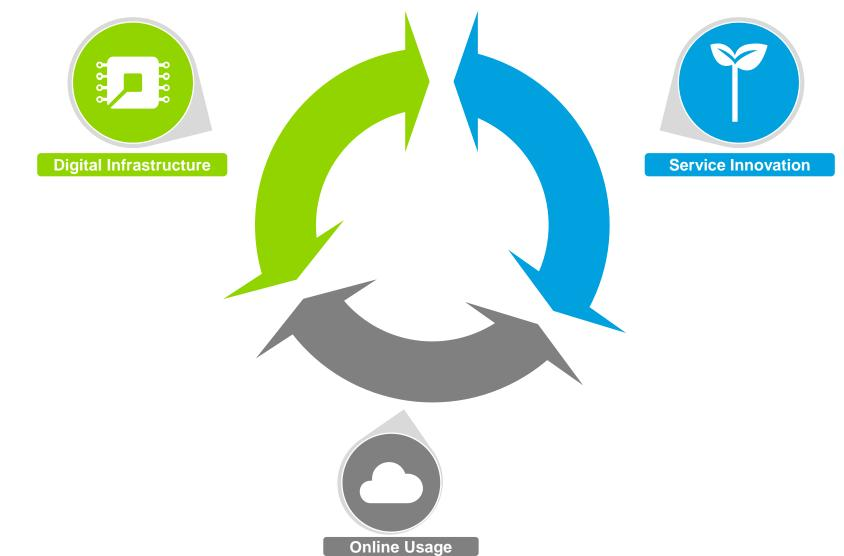
Combined effects for the Digital Infrastructure add up to 19,000 jobs in 2013 with a projected growth of 8% a year





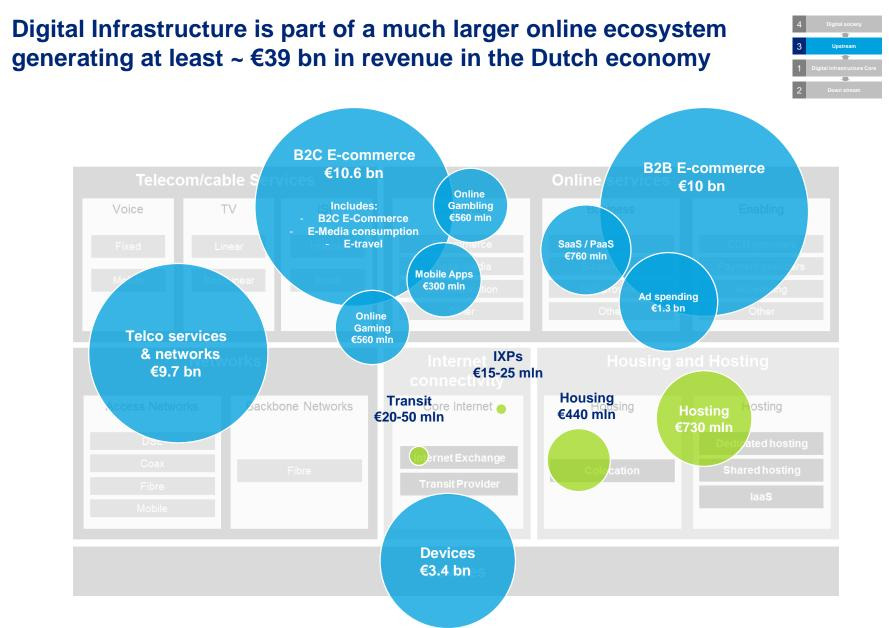
Sources: Gartner IT Services Report; CBS Database; Deloitte analysis

3. Upstream effect, contribution to the wider Internet value chain A continues interaction between Digital Infrastructure, service innovation and online usage drives growth in the online ecosystem



3

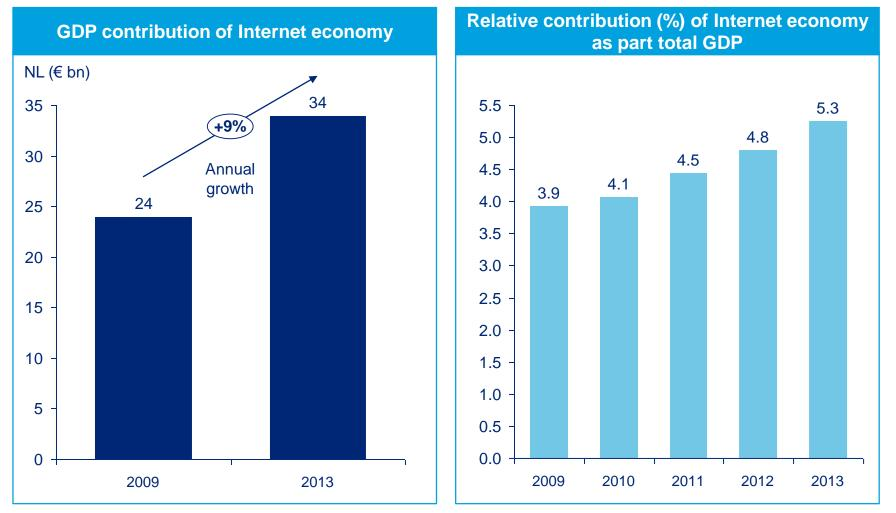
Upstream



Sources: Ecommerce Europe Report; Gartner Public Cloud Report; Gartner IT Services Report, Deloitte analysis

Including private investments, government spending and trade, the Internet economy in NL adds an estimated €34 bn to the GDP which is approximately 5.3% of the total GDP and steadily growing

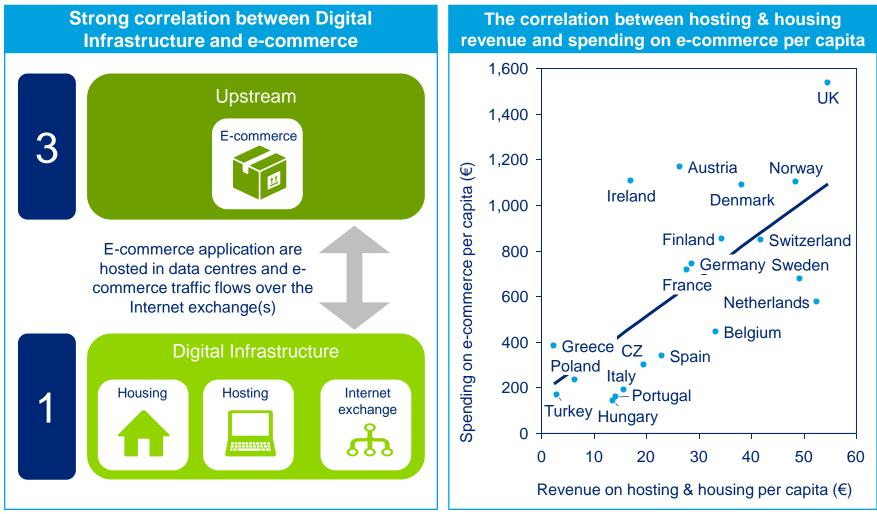




Sources: BCG NL Report; Eurostat Database; Gartner IT Services Report; Deloitte analysis

There is a strong correlation between the Digital Infrastructure and e-commerce which shows that the former is a key enabler





Note: revenue on hosting & housing per capita is adjusted for purchasing power Source: Eurostat Database; Ecommerce Europe Report

33 Digital Infrastructure in the Netherlands – Driver for the Online Ecosystem

The employment generated by e-commerce in NL is estimated between 100,000 and 140,000



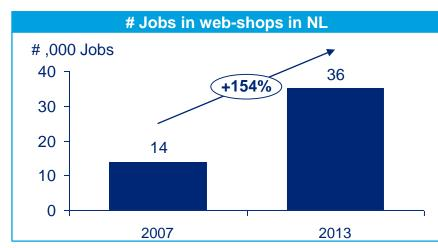
Estimating total employment based on e-commerce jobs ratio in UK UK NL **E-commerce** :10 €107 bn €10.6 bn size 930.000 -100.000 -Jobs :10 110.000 1.1 mln Sources: Ecommerce Europe Report; EMRG Report; Deloitte analysis Estimating employment based on CBS data +300% 140.000 150,000 "75% of Internet impact arises from 100,000 traditional industries" 50.000 35.000 (Mckinsey, 2011) 0 Drect employment webshops Total e-commerce Source: ING Report; CBS Database; Mckinsey Report

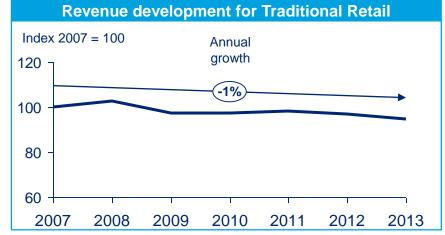
Employment

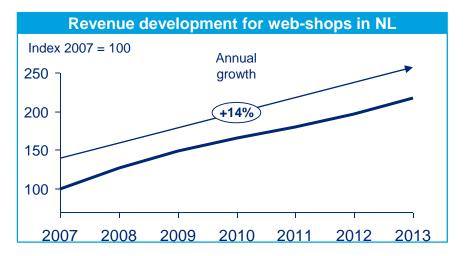
100,000 -140,000

While Traditional Retail is almost flat in revenues and shows only a slight increase in employment, the revenues and employment in web-shops are strongly increasing





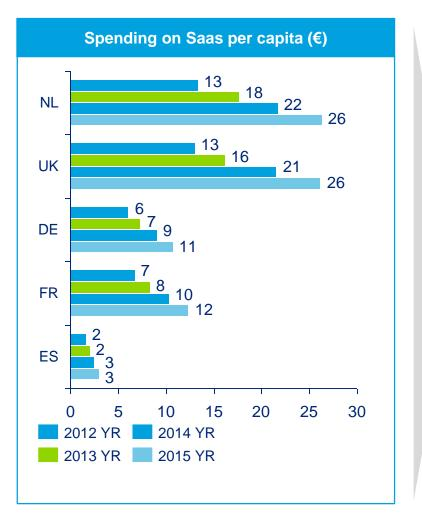




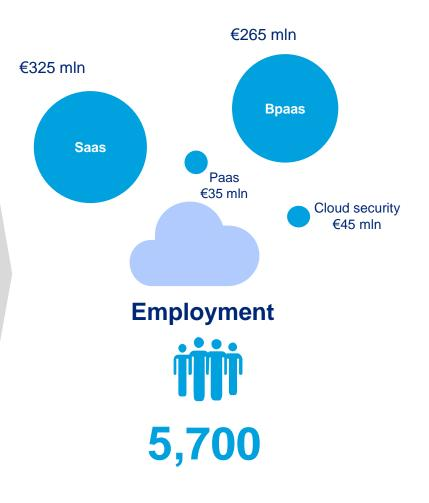
Sources: CBS Database; ING report

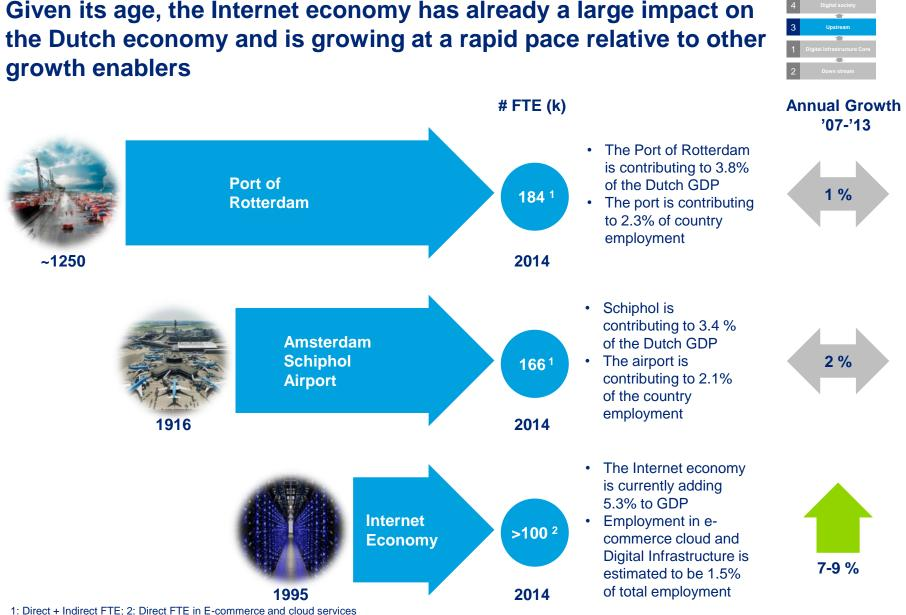
SaaS and PaaS are two of the Digital Infrastructure's closest relatives, generating 5,700 jobs in the Dutch economy





Sources: Gartner IT Spending Forecast Report; CBS Database; Deloitte analysis





Sources: RHV Erasmus University; Ecquants Report

In addition to the global market, the Digital Infrastructure is a key driver for global companies to locate in NL to serve the EU

4	Digital society
	
3	Upstream
	*
1	
	-
2	



Source: Netherlands Foreign Investment Agency

"Our world-class Digital Infrastructure is an important driver for foreign IT companies to locate in the Netherlands and from there serve the European market and beyond."

Henny Jacobs, director Investment Projects, NFIA (Netherlands Foreign Investment Agency)

"GoGrid has chosen Amsterdam due to its good network connectivity, central location in Europe, and the proximity of companies looking for an IaaS provider."

Bobby Brown, Vice President of Operations and Support at GoGrid

As a result NL is hosting the top of the world's technology and Internet companies as gateway to Europe and the Internet

Twitter

Online social networking service with more than 271 mln active users with \$664 mln revenue and 3,300 employees globally

Akamai

One of world's largest providers of content delivery networks with \$1.5 bn revenue and 4,200 employees globally

CDNetworks

Full-service delivery network of Internet content and applications, accelerating more than 40,000 websites globally

Netflix

Provider of on-demand Internet streaming media, present in over 40 countries with \$4.3 bn revenue and 2,000 employees clobally

Softlayer

One of the world's largest cloud infrastructure providers, owned by IBM with over 80,000 servers and 26,000 customers

Source: AMS-IX Report





Amazon

One of the largest commerce companies and major provider of cloud computing services with over \$74 bn revenue and 132,600 employees globally

Facebook

The largest online social networking service with more than 1.3 bn active users, \$7.9 bn revenue and 8,400 employees worldwide

Go Daddy

One largest domain registrars and web hosting companies in the world with over \$1.1 bn revenue and 4,000 employees worldwide

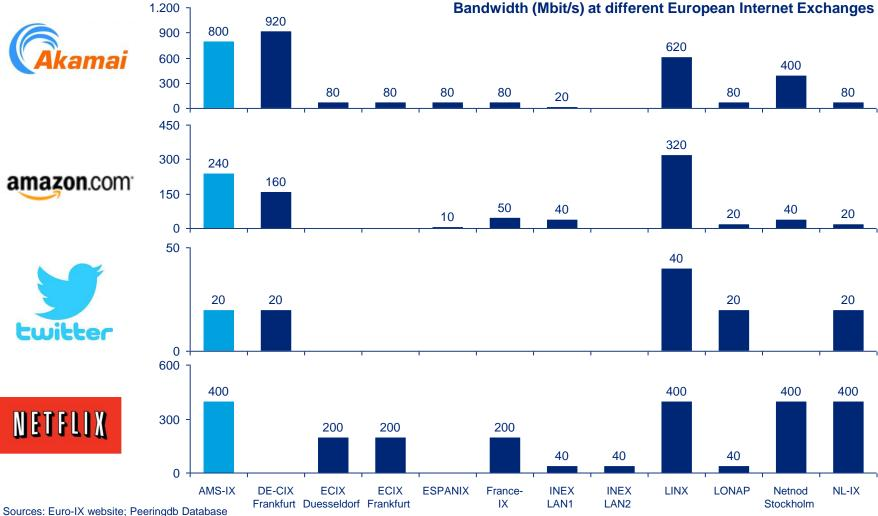
Google

Corporation specialized in Internet-related services and products with around \$60 bn revenue and over 55,000 employees

Microsoft

Corporation that develops, manufactures, licenses, supports and sells e.g. computer software, consumer electronics with over \$86 bn revenue

The world's largest service providers and e-commerce companies have chosen Amsterdam as their #1 or #2 Internet Exchange position in the EU



Bandwidth (Mbit/s) at different European Internet Exchanges

3

Upstream

41 Digital Infrastructure in the Netherlands – Driver for the Online Ecosystem

Large investments in data centres within the Netherlands by corporate multinationals like Google and IBM generate additional employment

Google

Sources: NFIA, NRC website; Parool website

an IBM Company

SOFTLAYER

Google invests **€600 million** on a data centre located in Delfzijl, the Netherland.

- The estimated additional employment that the data centre will provide is **150 FTE** from operations and a **1000 FTE** at the peak of construction
- Planned year of the data centre to be operational is 2017
- In 2011 Softlayer, an IBM company, chose NL as its European headquarters
- It built a large data centre and invested over €100 mln
- Softlayer chose NL because of its fast connections to the rest of Europe







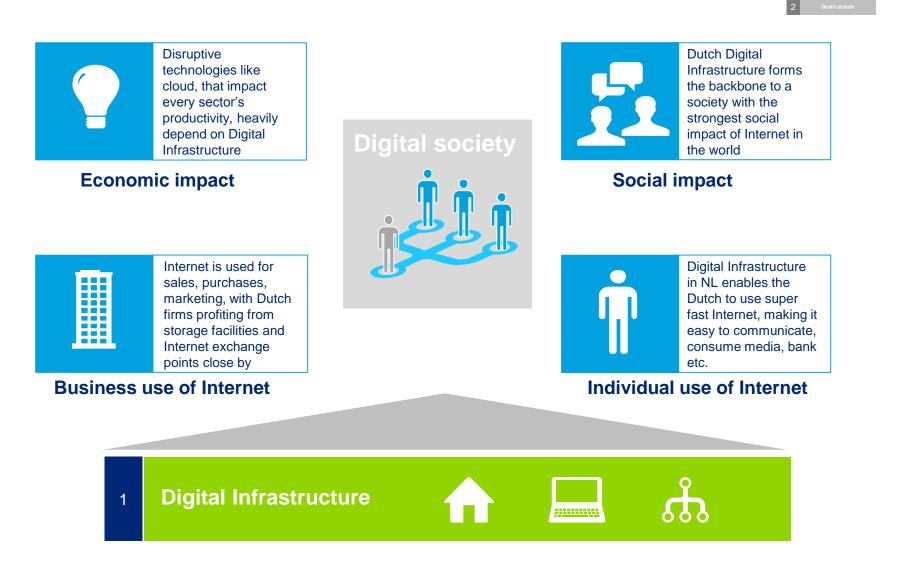
D. Contribution to the digital society

43 Digital Infrastructure in the Netherlands – Driver for the Online Ecosystem

© 2014 Deloitte The Netherlands

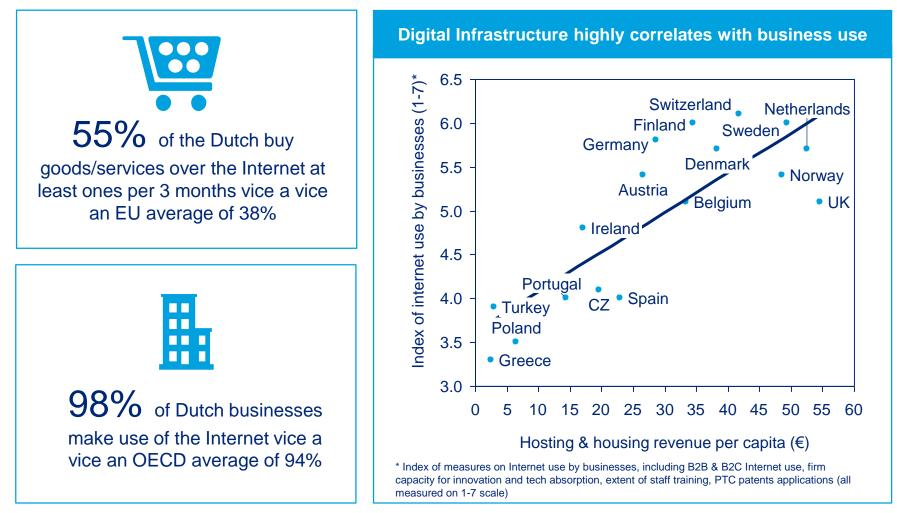
Digital society

Digital Infrastructure is a key enabler for the broader digital society, affecting the use of Internet, the broader economy and society



The Digital Infrastructure sector highly correlates with the use of Internet by businesses ...





Note: revenue on hosting & housing per capita is adjusted for purchasing power Sources: Eurostat database; OECD Report; World Economic Forum, Insead, Cornell University Report

... and with economic impact through innovation and productivity gains

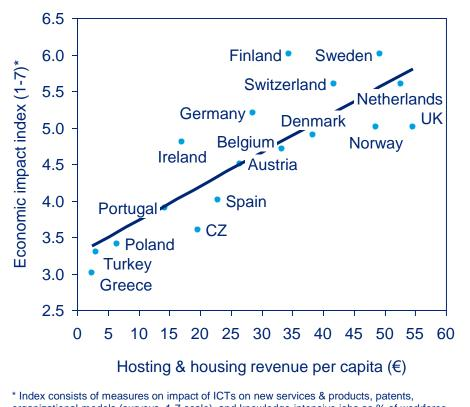


According to Etro (2009), fast adoption of innovative cloud services could have created as much as 10,800 new Dutch SMEs during the past 5 years in retail, wholesale, tourism, transports, communication, and real estate & business activities

"Displacing in-house IT, software and support, makes

5% or greater additional time available for other tasks (...) with efficiency savings likely to spur training and redeployment rather than lay-offs" (LSE, 2012)

Digital Infrastructure highly correlates with economic impact of Internet through innovation and productivity gains

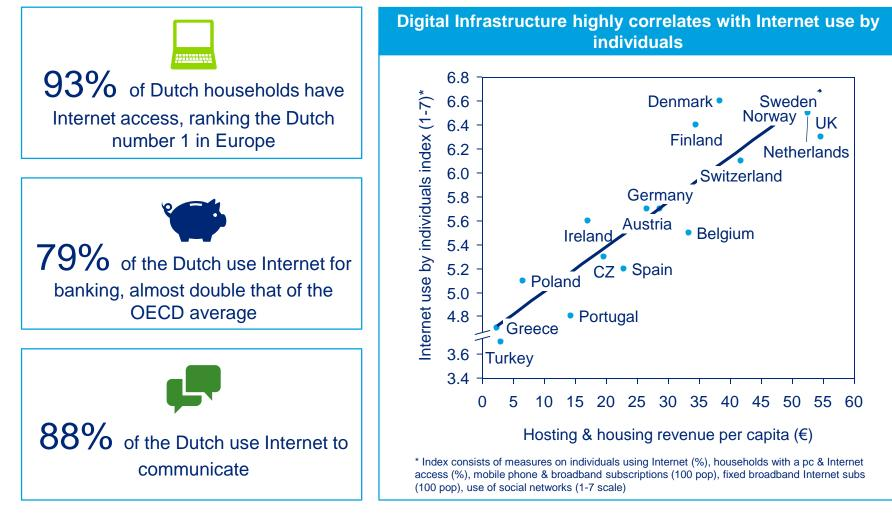


organizational models (surveys, 1-7 scale), and knowledge intensive jobs as % of workforce

Note: revenue on hosting & housing per capita is adjusted for purchasing power Sources: F. Etro (2009); LSE Report; World Economic Forum, Insead, Cornell University Report

Furthermore, the market size of the Digital Infrastructure sector is highly correlated with the use of Internet by individuals

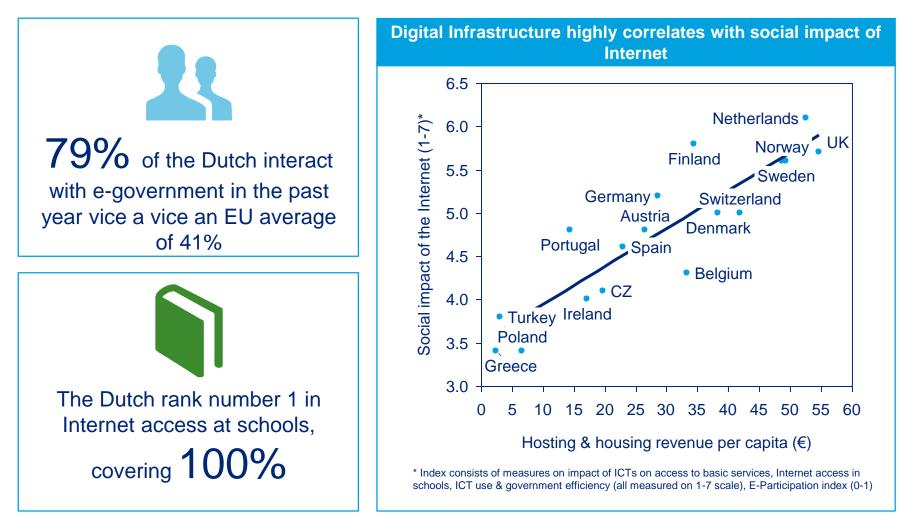
4	Digital society
	
3	
	
1	
2	Down stream



Note: revenue on hosting & housing per capita is adjusted for purchasing power Sources: OECD Report; World Economic Forum, Insead, Cornell University Report

... which in turn has a positive effect in the social impact of the Internet in a country





Note: revenue on hosting & housing per capita is adjusted for purchasing power Sources: Eurostat Database, World Economic Forum, Insead, Cornell University Report



4. Future of the sector

- Conclusions
- Recommendations

The NL Digital Infrastructure sector is rapidly expanding, but employment in the sector itself, although growing, is limited

In Europe the Netherlands remains a frontrunner in the rapidly expanding Digital Infrastructure sector

- The Netherlands has a leading position in internet exchanges, datacenter housing and hosting, three sectors that together with telecommunications form the Digital Infrastructure
- Amsterdam based AMS-IX holds on to its position as the largest Internet exchange point in the world (in terms of number of peering networks). In the last 12 months, total Internet traffic increased by 30%
- NL scores 2nd place in EMEA and 5th globally on broadband penetration and average connection speed
- The Amsterdam region has cemented its position as a European hotspot for colocation with a year-on-year growth in supply of 6.3%
- NL holds a strong position in hosting services, ranking 2nd in revenue per capita and relative market size
- Cloud will become a key driver for growth in the Digital Infrastructure sector. In the next years, global data centre traffic is expected to show an increase of 25% a year, in which Cloud contributes with an annual growth rate of 35%

The impact of the sector itself on the Dutch economy is relatively small, though on a steep growth trajectory

- The NL Digital Infrastructure sector is capital intensive with an annual revenue of €1.18 billion and investments of €380 million
- Direct employment from operations in the sector adds up to 7,600 jobs
- An additional 11,700 jobs are created in sectors supplying inputs for production and construction, as well as workforce spending in the broader economy
- Employment in the sector grows on average 8% a year, translating in ~3,000 extra jobs within 5 years in the sector itself

However, the real impact of Digital Infrastructure lies in its growth enabling effects on the much larger digital economy and society

Digital Infrastructure is a driver for the Internet economy with much higher revenues and employment

- The NL Internet economy is estimated to be 5.3% of GDP and increasing 9% a year.
- Digital Infrastructure is an important enabler for direct employment in e-commerce and cloud services, providing jobs for at least 100,000 people
- While in theory a footloose Internet economy could blossom at distance from local Digital Infrastructure, our research shows that the size of the Internet economy is highly correlated with the size of the national Digital Infrastructure sector
- Our explanation for that is a mutual amplification of the following effects:
 - The online sector and the Digital Infrastructure sector both profit from the same root causes
 - o Demand-effect: growth in the Internet economy increases demand for Digital Infrastructure
 - Supply-effect: the presence of strong Digital Infrastructure attracts suppliers of online products and services

Digital Infrastructure is a pre-condition for a strong digital economy and society

- Countries with a strong Digital Infrastructure sector tend to have more individuals and businesses using the Internet, with the Netherlands consistently ranking high on Digital Infrastructure and Internet use
- Countries with a strong Digital Infrastructure sector benefit more from the economic impact of the Internet through innovations and productivity gains

To benefit even more from its strong position in Digital Infrastructure and raise economic growth, we have the following six recommendations

- 1. Support investments and developments in the Digital Infrastructure sector. Barriers for investments and additional national or European legislation have a negative impact on economic growth as the sector is a driver for the international internet economy and the digital society
- 2. Create incentive measures for the online ecosystem as a whole. Do not only look at the core Digital Infrastructure sector, but also to the down- and upstream sectors as they strengthen each other
- 3. In particular, stimulate innovations that depend on the Dutch Digital Infrastructure. Chances for growth can be found in E-commerce, online services and by stimulating cloud innovations by Dutch firms
- 4. Stimulate the choice of NL as a host nation for multinationals who offer digital services. In the wake of stiff international competition and growing importance of Digital Infrastructure for business operations, attracting foreign firms who are heavy users of our digital facilities can contribute significantly to the growth of the Dutch online ecosystem
- 5. Form regulatory frameworks which focuses on the broader picture. The size and growth of the Digital Infrastructure and the Internet economy justifies its own frameworks, avoiding unnecessary legislation
- 6. Align education to ensure a workforce that meets the needs of the digital economy. The rate of change and growth of the digital economy and the impact on our society requires a proactive approach to teach digital skills in all aspects parts of the educational system



5. Appendices

- List of Sources
- List of Authors

List of sources

List of Sources (1/2)

- 451 Research, Cloud Computing Market Overview, 2014
- Akamai, The State of the Internet, 2nd Quarter, 2014 Report, volume 8, number 2
- A.T.Kearney, Internet Value Chain Economics, 2010
- BCG, The \$4.2 Trillion Opportunity The Internet Economy in the G-20, March 2012
- BCG, Digital Infrastructure and Economic Development: An Impact Assessment of Facebook's Data Center in Northern Sweden, 2014
- BCG, Interned Hoe het Internet de Nederlandse economie verandert, 2011
- CBRE, European Data Centres MarketView Report, Q1 2014
- Cisco, Global Cloud Index- Forecast and Methodology, 2013–2018, 2013
- CBS, Statline, Bedrijfsleven; arbeids- en financiële gegevens, per branche, SBI 2008
- CBS, Input-output tabellen, 2012, 2013
- Deloitte, IAB report on Online Ad Spend The Netherlands, 2013
- Deloitte, The future of the British remote betting and gaming industry Adapting to a changing landscape, 2014
- Deloitte, Digital Infrastructure in the Netherlands The Third Mainport, November 2013
- Dutch Ministry of Economic Affairs, The role of government in the Internet April 2013
- Ecommerce Europe, Western Europe B2C E-Commerce Report, 2014
- Ecquants, Airport Impact study Schiphol Airport, 2012
- EMRG, *E-Jobs index*, 2011
- F. Etro, The Economic Impact of Cloud Computing on Business Creation Employment and Output in Europe, 2009

List of Sources (2/2)

- Euro-IX, Peering Matrix, 2014
- Gartner, IT Services Forecasts 2010-2018, Q3 & Q4 2013 & Q3 2014
- Gartner, Forecast Public Cloud Services Worldwide 2012-2018, Q3 2014
- Gartner, Worldwide IT Spending Forecast, Q3 2014
- InterXion, The Evolution of the European Cloud Market, 2014
- ING, Winkelrevolutie in de regio, 2014
- London School of Economics (LSE), *Modelling the Cloud*, January 2012
- Megabuyte, Insight Report: Data centre and Hosting Services, 2012
- McKinsey Global Institute, The great transformer: The impact of the Internet on economic growth and prosperity, 2011
- OECD, OECD Internet Economy Outlook, 2012
- RHV Erasmus University, Havenmonitor 2012, 2014
- TeleGeography, Global Internet Map, 2011
- World Economic Forum, Insead, Cornell Univeristy, The Global Information Technology Report, 2014

List of authors

About the Authors



 Dr. Michiel Peters is senior manager in Deloitte Consulting and focusses on Telecom, Media and Technology. Michiel has 13 years of experience in a wide range of projects for the telecom, cable and Internet industry. He is working on IT and network strategies, operational performance and transformations and the impact of new developments as cloud, data analytics and mobile payments in e.g. market assessments

Email: MichielPeters@deloitte.nl



Dr. Andries van Dijk is senior manager in Deloitte Consulting and IT Strategy Service Line Leader. Andries
has 25 years of experience in complex Business-IT projects, mainly IT Strategy and IT Assessment/IT Due
Diligence in various industries. Within Deloitte, Andries is responsible for research on Technology Trends and
Business innovation.

Email: anvandijk@deloitte.nl



 Martijn Regelink works as a Business Analyst for the IT Strategy department of Deloitte's Consulting practice in the Netherlands. He has experience in media, FSI and public. Martijn is a peer reviewed author in the field of econometrics and holds a cum laude master degree in International Economics from the University of Groningen

Email: mregelink@deloitte.nl



 Stephen Ward is Partner in Deloitte Consulting and Industry Lead of Telecom, Media and Technology. Over the last 15 years he has worked actively for a number of international Telco and Cable operators in UK, Asia and the Netherlands and has advised KPN, UPC, China Mobile, Vimpelcom, SK Telecom, Vodafone, T-Mobile and BT. Stephen is active lecturer and founder of Telecom mini-MBA at Nyenrode Business School and active with GSMA.

Email: StephenWard@deloitte.nl

8 Digital Infrastructure in the Netherlands – Driver for the Online Ecosystem